## **Usage and Maintenance Manual**

### **Product Information**

- A. This product manufactured of high quality brass and electro plated to a high standard to offer years of trouble free usage.
- B. Operating temperature from 5 90°C.
- C. Operating water pressure 1 8 bar (0.1 0.8 MPa).
- D. The recommended working pressure: 2 3 bar.

#### **Operation of product**

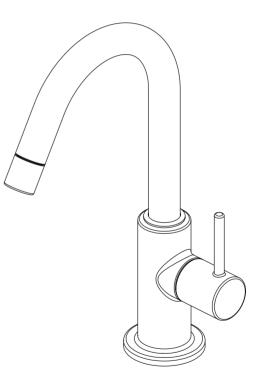
Rotate the handle forward to open and increase water flow, contrarily, to descrease and stop water flow.

#### **Product Care**

We recommend keeping your product in optimal condition, that you clean it regularly using warm soapy water and a soft cloth. Dry with a soft cloth to return it to its original lustre.

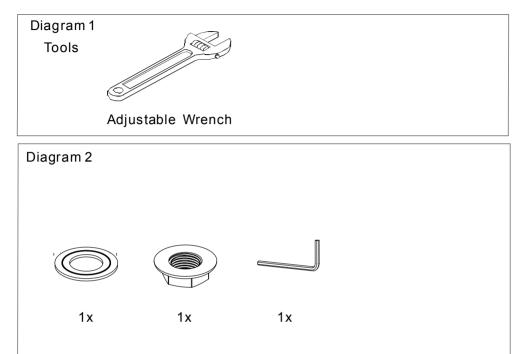
Do not clean with harsh or abrasive cleaning materials, as this could damage the product.

## **Installation Instruction Usage and Maintenance Manual**



Step#2

# Please read this instruction carefully to avoid any difficulty during installing

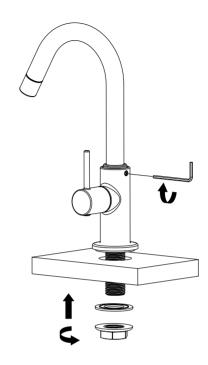


## Installation illustration

Step #1



Unscrew the mounting nut and rubber washer from the tap.



#### Step#3

Flush the mixer tap clean before using for the first time, Unscrew the aerator and let the water run through for about 5 minutes. Then screw on the aerator again.

